

Certificate

of column set for GO system

MIURA CO., LTD. 资境同历 Miura Institute of 透透的新 ental Science

This material is intended to be used for the determination of selected polychlorinated dibenzo*p*-dioxins (PCDDs), polychlorinated dibenzofurans (PCDFs), and polychlorinated biphenyl (PCB) congeners, in food/feed, environmental matrices, and similar matrices.

Material	20Φ Column set	
Product Code	X300-002-2100	
Lot No.	223004	
Expiration Date	May/2024	

Tests	Result	Criteria
Blank Values of PCDDs/PCDFs pg-TEQ/column set	< 0.44	< 0.5
Blank values of DL-PCBs pg-TEQ/column set	< 0.029	< 0.05
Blank values of NDL-PCBs pg-congener /column set	The highest isomer (#28) < 1.0	Each isomer < 200
Recovery PCDDs/PCDFs/ DL-PCBs	74 to 98 %	70 to 120 %
Recovery NDL-PCBs	84 to 98 %	70 to 120 %

Miura certifies that this product complies with all quality specifications. It was produced and inspected in accordance with the most current edition of the Miura Corporation Quality System Manual. Contact: For any questions regarding your purchased product or the contents of this certificate, please contact your distributor.

DESCRIPTIONS

Lot Number: The number mentioned on the labels on the column bag is the lot production number.

Blank Level Values: Blank level values, expressed as mass fractions (pg-TEQ per a column set), for selected PCB congeners, PCDD, and PCDF congeners are provided in Table 2. Blank level values are a reference value for which MIURA has the highest confidence in its accuracy, in that all known or suspected sources of bias have been investigated or taken into account (JIS K0311 or JIS K0312).

Recovery Values (Sample): Recovery values, expressed as percentages, are provided in Table 3 for selected mass labeled-PCB congeners, and selected mass labeled PCDD and PCDF congeners, based on selected mass labeled recovery standards added before GC-MS measurement. Recovery values meet EU regulations; however, the values meet the MIURA criteria for this certification, which are stricter than what is required by EU regulations.

NOTICE AND WARNING TO USERS

THE GO SYSTEM COLUMN SET IS INTENDED FOR DIOXIN ANALYTICAL USE ONLY, INCLUDING HAZARDOUS MATERIALS. BEFORE USE, READ THE SDS CAREFULLY; HANDLE PRODUCT AS A HAZARDOUS MATERIAL CAPABLE OF SKIN CORROSION AND/OR EYE DAMAGE.

INSTRUCTIONS FOR STABILITY, STORAGE, AND USE

Stability and Storage: The column set should be stored at room temperatures below 25 °C until use. It should not be frozen or exposed to sunlight or ultraviolet radiation. After removing from the bags, the contents should be used immediately, especially, because the concentration column (lower) "Alumina" can be deactivated under high-humidity. Storing of the removed column set is not recommended.

Use: If storing in a cold room or refrigerator, bring them to room temperature (let stand for approximately 30 min), remove water condensed on the surface of the bags. Carefully remove the bags to avoid damage of the column. Use the same lot number with one column set. For more information of column set refer to the operation manual.

ANALYTICAL METHODS USED AT MIURA

For preparation of blank test, several column sets chosen at random per lot production were allowed to reach ambient temperature; two types of the purification columns (upper: silver nitrate silica gel, and lower: sulfuric acid silica gel) were assembled, and 10 mL of n-hexane was added to wet the top of the column with the designated column cap and disposable syringe. Then, a known amount of internal standard solution (containing selected labeled PCB, PCDDs, and PCDFs congeners; as shown in Table 1) dissolved in 6 mL of n-hexane was added to the top of the column with disposable syringe, and the syringe was washed with 2 x 2 mL of n-hexane; the n-hexane was injected into the column again. Then, the purification columns assembled with the concentration columns (upper) and (lower) were set to the each system unit immediately. After two fractions (dioxin and PCB fractions) were obtained from each system unit, a known amount of the recovery standard solution was added to each concentration vessel. Finally, both fractions were concentrated using an evaporation system under nitrogen to 0.01 mL.

X300-073-3044-0 No.223004-3/11

Compounds	Standard	Maker Code	Maker	Diluted Concentration
Internal Standard		DF-SS-A		
PCDDs and PCDFs, DL-PCBs	Internal Standard	DFP-LCS-B	1	10 ng/mL in decane
DL-PCDS	Recovery (Surrogate) Standard	DF-IS-J		
NDL-PCBs	Internal Standard	MBP-28	Wellington Laboratories Inc.	
		MBP-52		
		MBP-101		
		MBP-138		
		MBP-153		
	Recovery (Surrogate) Standard	MBP-19		
		MBP-70		
		MBP-111		
		MBP-162		
		MBP-178		

Table 1. Standard solutions used for recovery tests.

The concentrated dioxin fraction was analyzed using gas chromatography / high resolution mass spectrometry (GC/HRMS) operated in electron impact (EI) mode. A 0.25 mm ID × 60 m fused silica capillary (BPX-DXN, TRAJAN) was used. The concentrated PCB fraction was analyzed using GC/HRMS operated in EI mode. A 0.25 mm ID × 60 m fused silica capillary (HT8-PCB, TRAJAN) was used. All injections were 2 μ L using a splitless inlet. The results, blank level values, are provided in Table 2. The chromatograms of each compounds are shown at page 6 and after. Furthermore, the dioxin and PCB fractions were analyzed using gas chromatography / low resolution mass spectrometry operated in total ion scan (m/z 50 to 500) mode, to confirm if interferences may affect determination of target compounds by GC/HRMS are included in the fractions, the chromatograms are not shown here.

For the recovery test (sample), The sunflower seed oil from Helianthus annuus (S5007-1L, Sigma Aldrich) was dissolved in 2 mL of n-hexane. A known amount of the internal standard solution was added to the flask, mixed, and allowed to equilibrate. First, several column sets chosen at random per lot production were allowed to reach ambient temperature; the purification columns (upper) and (lower) were assembled. 10 mL of n-hexane was added to wet the top of the column with the designated column cap and disposable syringe. Then, the sample with the internal standard was injected into the top of the column with the disposable syringe, and the syringe was washed with 2 x 2 mL of n-hexane; the n-hexane was injected into the column again. The purification column was assembled with the concentration column (upper) and (lower), and set to the each system unit immediately. After obtaining two fractions from the system unit, the dioxin and PCB fractions were concentrated using an evaporation system under nitrogen to approximately 0.01 mL. After the addition of a known amount of recovery standard solution, the both fractions were concentrated to 0.02 mL; then dioxin and PCB in each fractions were analyzed using GC/HRMS as mentioned above test. The inspection results is displayed in Table 3.

X300-073-3044-0 No.223004-4/11

Table 2 Blank levels of dioxins (PCDDs/PCDFs and DL-PCBs) and NDL-PCBs per column set	
---	--

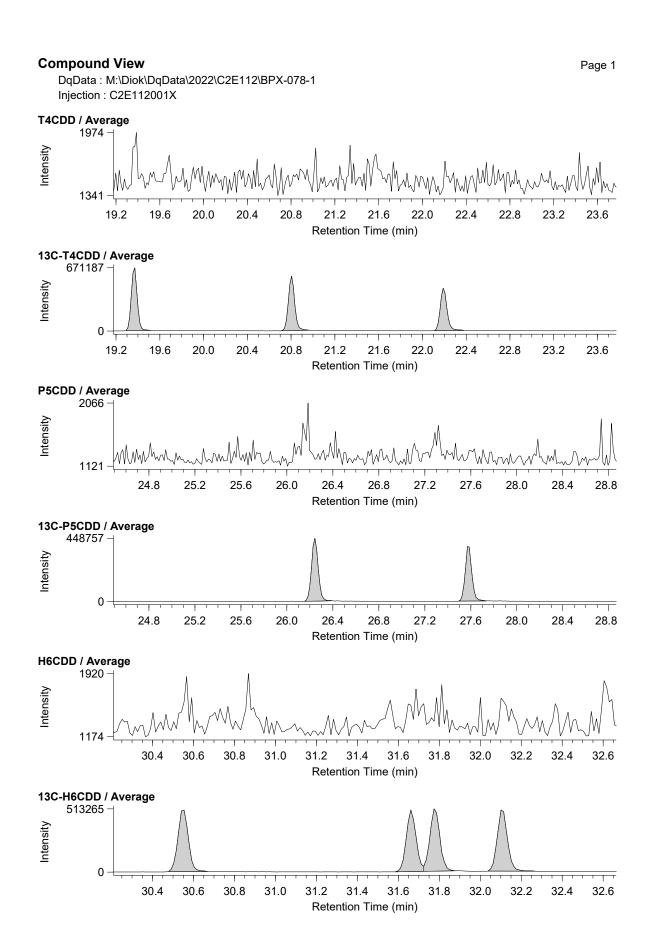
Table 2 Blank levels of dioxin	s (PCDDs/PCDFs Concentration	and DL-PCBs) and NDL-PC LOD	Bs per column S/N=3	set. TEQ*
Congener	pg/column	pg/column	pg/column	pg/column	pg/column
2 2 7 0 7 000			. 0.		1 6.
2,3,7,8-TeCDD	ND	0.30	0.09	0.08	0.09
1,2,3,7,8-PeCDD	ND	0.30	0.09	0.08	0.09
1,2,3,4,7,8-HxCDD	ND	0.8	0.2	0.2	0.02
1,2,3,6,7,8-HxCDD	ND	0.7	0.2	0.2	0.02
1,2,3,7,8,9-HxCDD	ND	0.7	0.2	0.2	0.02
1,2,3,4,6,7,8-HpCDD	ND	1.1	0.3	0.2	0.003
OCDD	ND	2.5	0.8	0.3	0.00024
2,3,7,8-TeCDF	ND	0.4	0.1	0.1	0.01
1,2,3,7,8-PeCDF	ND	0.7	0.2	0.2	0.006
2,3,4,7,8-PeCDF	ND	0.8	0.2	0.2	0.06
1,2,3,4,7,8-HxCDF	ND	0.7	0.2	0.2	0.02
1,2,3,6,7,8-HxCDF	ND	1.1	0.3	0.2	0.03
1,2,3,7,8,9-HxCDF	ND	1.2	0.3	0.2	0.03
2,3,4,6,7,8-HxCDF	ND	0.9	0.3	0.2	0.03
1,2,3,4,6,7,8-HpCDF	ND	1.4	0.4	0.2	0.004
1,2,3,4,7,8,9-HpCDF	ND	1.3	0.4	0.3	0.004
OCDF	ND	2.9	0.9	0.4	0.00027
#81 (3,4,4',5-TeCB)	ND	0.9	0.3	0.08	0.00009
#77 (3,3',4,4'-TeCB)	ND	1.1	0.3	0.09	0.00003
#126 (3,3',4,4',5-PeCB)	ND	0.5	0.2	0.2	0.02
#169 (3,3',4,4',5,5'-HxCB)	ND	1.1	0.3	0.2	0.009
#123 (2',3,4,4',5-PeCB)	ND	1.8	0.5	0.03	0.000015
#118 (2,3',4,4',5-PeCB)	ND	1.4	0.4	0.03	0.000012
#105 (2,3,3',4,4'-PeCB)	ND	1.4	0.4	0.03	0.000012
#114 (2,3,4,4',5-PeCB)	ND	1.2	0.4	0.03	0.000012
#167 (2,3',4,4',5,5'-HxCB)	ND	0.7	0.2	0.03	0.000006
#156 (2,3,3',4,4',5-HxCB)	ND	1.0	0.3	0.03	0.000009
#157 (2,3,3',4,4',5'-HxCB)	ND	0.8	0.2	0.03	0.000006
#189 (2,3,3',4,4',5,5'-HpCB)	ND	1.4	0.4	0.03	0.000012
#28 (2,4,4'-TrCB)	1.0	0.6	0.2	0.04	-
#52 (2,2',5,5'-TeCB)	ND	1.3	0.4	0.06	-
#101 (2,2',4,5,5'-PeCB)	ND	1.7	0.5	0.04	-
#138 (2,2',3,4,4',5'-HxCB)	ND	1.9	0.6	0.03	-
#153 (2,2',4,4',5,5'-HxCB)	ND	1.8	0.5	0.03	-
#180 (2,2',3,4,4',5,5'-HpCB)	ND	1.8	0.6	0.04	_

* TEQ : Toxicity Equivalents (are applied WHO-TEF(2006))

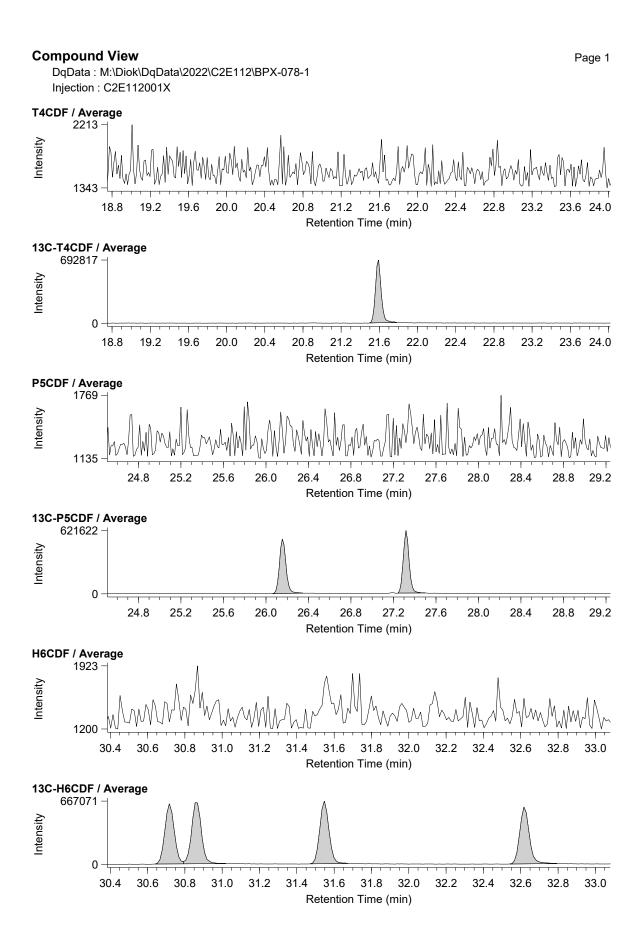
- 1. The figures in the parentheses in the concentration of actual measurement denote the concentration of the LOD or more and less than the LOQ.
- 2. ND in the concentration of actual measurement denotes less than the LOD.
- 3. TEQ are calculated with an actual measurement which is the concentration of the LOQ or more, and an actual measurement which is the concentration of the LOD or more and less than the LOQ, respectively. For values less than the LOD, TEQ are calculated with the LOD.

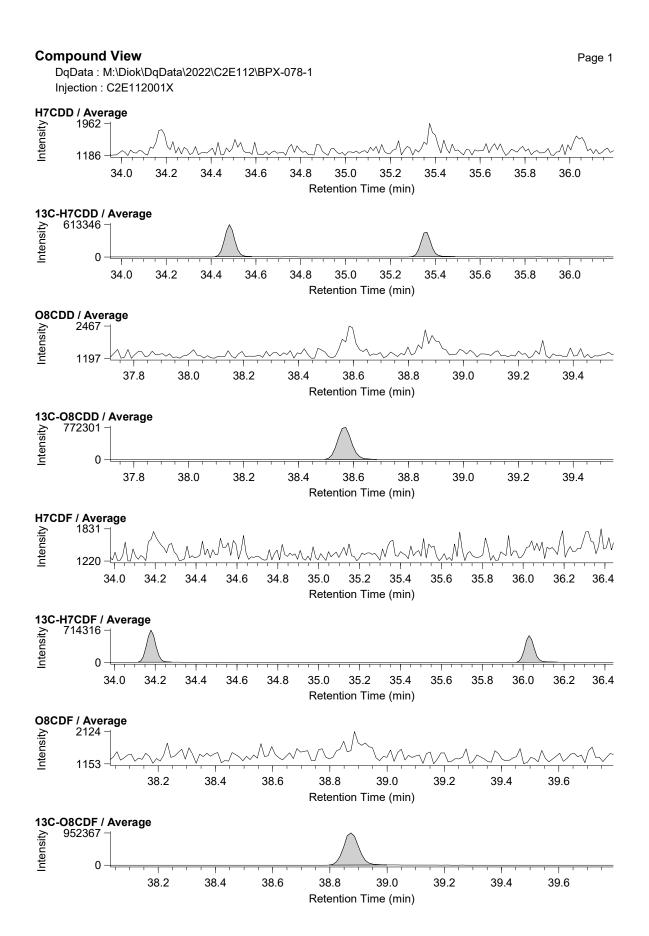
CongenerSample2,3,7,8-TeCDD83 %1,2,3,7,8-PeCDD89 %1,2,3,4,7,8-HxCDD94 %1,2,3,6,7,8-HxCDD95 %1,2,3,6,7,8-HxCDD88 %1,2,3,4,6,7,8-HxCDD87 %OCDD74 %2,3,7,8-TeCDF93 %2,3,7,8-PeCDF93 %2,3,4,7,8-PeCDF98 %1,2,3,7,8,9-HxCDF98 %1,2,3,7,8-PeCDF98 %1,2,3,4,7,8-HxCDF92 %1,2,3,6,7,8-HxCDF96 %2,3,4,6,7,8-HxCDF96 %2,3,4,6,7,8-HxCDF95 %1,2,3,4,6,7,8-HxCDF95 %1,2,3,4,6,7,8-HxCDF95 %1,2,3,4,6,7,8-HpCDF88 %OCDF79 %#81 (3,4,4',5-TeCB)83 %#77 (3,3',4,4'-TeCB)82 %#126 (3,3',4,4',5-PeCB)97 %#169 (3,3',4,4',5-PeCB)85 %#105 (2,3,3',4,4',5-PeCB)85 %#105 (2,3,3',4,4',5-PeCB)82 %#167 (2,3',4,4',5-PeCB)82 %#166 (2,3,3',4,4',5-HxCB)86 %#189 (2,3,3',4,4',5-HxCB)86 %#189 (2,3,3',4,4',5-HxCB)86 %#189 (2,3,3',4,4',5-HxCB)86 %#138 (2,2',5,5'-PeCB)92 %#138 (2,2',3,4,4',5-HxCB)97 %	able 3. Recoveries of labele	d internal standar
1,2,3,7,8-PeCDD 89 % 1,2,3,4,7,8-HxCDD 94 % 1,2,3,6,7,8-HxCDD 95 % 1,2,3,7,8,9-HxCDD 88 % 1,2,3,4,6,7,8-HpCDD 87 % OCDD 74 % 2,3,7,8-TeCDF 95 % 1,2,3,4,6,7,8-HpCDF 93 % 2,3,4,7,8-PeCDF 93 % 2,3,4,7,8-HxCDF 92 % 1,2,3,4,6,7,8-HxCDF 94 % 1,2,3,4,6,7,8-HxCDF 96 % 2,3,4,6,7,8-HxCDF 95 % 1,2,3,4,6,7,8-HxCDF 95 % 1,2,3,4,6,7,8-HxCDF 95 % 1,2,3,4,6,7,8-HpCDF 89 % 1,2,3,4,6,7,8-HpCDF 89 % 1,2,3,4,7,8,9-HpCDF 88 % OCDF 79 % #81 (3,4,4',5-TeCB) 82 % #126 (3,3',4,4',5-PeCB) 82 % #123 (2',3,4,4',5-PeCB) 85 % #118 (2,3',4,4',5-PeCB) 85 % #105 (2,3,3',4,4',5-PeCB) 82 % #114 (2,3,4,4',5-PeCB) 82 % #156 (2,3,3',4,4',5-HxCB) 90 % #157 (2,3,3',4,4',5-HxCB) 86 % #159 (2,3,3',4,4',5-HxCB) <td< td=""><td>Congener</td><td>Sample</td></td<>	Congener	Sample
1,2,3,4,7,8-HxCDD 94 % 1,2,3,6,7,8-HxCDD 95 % 1,2,3,7,8,9-HxCDD 88 % 1,2,3,4,6,7,8-HpCDD 87 % OCDD 74 % 2,3,7,8-TeCDF 95 % 1,2,3,4,6,7,8-HpCDF 93 % 2,3,7,8-PeCDF 93 % 2,3,4,7,8-PeCDF 98 % 1,2,3,6,7,8-HxCDF 92 % 1,2,3,6,7,8-HxCDF 94 % 1,2,3,6,7,8-HxCDF 96 % 2,3,4,6,7,8-HxCDF 95 % 1,2,3,4,6,7,8-HxCDF 96 % 2,3,4,6,7,8-HxCDF 95 % 1,2,3,4,6,7,8-HpCDF 88 % OCDF 79 % #81 (3,4,4',5-TeCB) 83 % ØCDF 79 % #126 (3,3',4,4',5-PeCB) 92 % #118 (2,3',4,4',5-PeCB) 85 % #118 (2,3',4,4',5-PeCB) 85 % #118 (2,3',4,4',5-PeCB) 82 % #118 (2,3,3',4,4',5-PeCB) 82 % #114 (2,3,4,4',5-PeCB) 82 % #1156 (2,3,3',4,4',5'-HxCB) 86 % #156 (2,3,3',4,4',5'-HxCB) 86 % #156 (2,3,3',4,4',5'-HxCB) 86 %	2,3,7,8-TeCDD	83 %
1,2,3,6,7,8-HxCDD 95 % 1,2,3,7,8,9-HxCDD 88 % 1,2,3,4,6,7,8-HpCDD 87 % OCDD 74 % 2,3,7,8-TeCDF 95 % 1,2,3,4,6,7,8-PeCDF 93 % 2,3,4,7,8-PeCDF 98 % 1,2,3,6,7,8-HxCDF 92 % 1,2,3,6,7,8-HxCDF 94 % 1,2,3,7,8,9-HxCDF 96 % 2,3,4,6,7,8-HxCDF 95 % 1,2,3,4,6,7,8-HxCDF 95 % 1,2,3,4,6,7,8-HxCDF 95 % 1,2,3,4,6,7,8-HpCDF 89 % 1,2,3,4,6,7,8-HpCDF 88 % OCDF 79 % #81 (3,4,4',5-TeCB) 83 % WT7 (3,3',4,4'-TeCB) 82 % #126 (3,3',4,4',5-PeCB) 97 % #140 (3,3',4,4',5-PeCB) 85 % #118 (2,3',4,4',5-PeCB) 85 % #118 (2,3',4,4',5-PeCB) 82 % #105 (2,3,3',4,4',5-PeCB) 82 % #167 (2,3',4,4',5,5'-HxCB) 86 % #156 (2,3,3',4,4',5'-HxCB) 86 % #156 (2,3,3',4,4',5,5'-HpCB) 78 % #28 (2,4,4'-TrCB) 98 % #52 (2,2',5,5'-TeCB)	1,2,3,7,8-PeCDD	89 %
1,2,3,7,8,9-HxCDD 88 % 1,2,3,4,6,7,8-HpCDD 87 % OCDD 74 % 2,3,7,8-TeCDF 95 % 1,2,3,7,8-PeCDF 93 % 2,3,4,7,8-PeCDF 98 % 1,2,3,6,7,8-HxCDF 92 % 1,2,3,6,7,8-HxCDF 94 % 1,2,3,7,8,9-HxCDF 96 % 2,3,4,6,7,8-HxCDF 95 % 1,2,3,4,6,7,8-HxCDF 95 % 1,2,3,4,6,7,8-HxCDF 95 % 1,2,3,4,6,7,8-HxCDF 95 % 1,2,3,4,6,7,8-HxCDF 89 % 1,2,3,4,6,7,8-HxCDF 89 % 1,2,3,4,6,7,8-HxCDF 89 % 1,2,3,4,6,7,8-HxCDF 89 % 1,2,3,4,6,7,8-HpCDF 88 % OCDF 79 % #81 (3,4,4',5-TeCB) 82 % #126 (3,3',4,4',5-FeCB) 82 % #126 (3,3',4,4',5-PeCB) 97 % #118 (2,3',4,4',5-PeCB) 85 % #118 (2,3,3',4,4',5-PeCB) 85 % #118 (2,3,3',4,4',5-PeCB) 82 % #114 (2,3,4,4',5-PeCB) 82 % #114 (2,3,3',4,4',5-F+RCB) 86 % #157 (2,3,3',4,4',5-HxCB)	1,2,3,4,7,8-HxCDD	94 %
1,2,3,4,6,7,8-HpCDD 87 % OCDD 74 % 2,3,7,8-TeCDF 95 % 1,2,3,7,8-PeCDF 93 % 2,3,4,7,8-PeCDF 98 % 1,2,3,4,7,8-HxCDF 92 % 1,2,3,6,7,8-HxCDF 94 % 1,2,3,7,8,9-HxCDF 96 % 2,3,4,6,7,8-HxCDF 95 % 1,2,3,4,6,7,8-HxCDF 95 % 1,2,3,4,6,7,8-HxCDF 95 % 1,2,3,4,6,7,8-HxCDF 89 % 1,2,3,4,6,7,8-HpCDF 88 % OCDF 79 % #81 (3,4,4',5-TeCB) 83 % #77 (3,3',4,4'-TeCB) 82 % #126 (3,3',4,4',5-FeCB) 97 % #169 (3,3',4,4',5-FeCB) 97 % #118 (2,3,4,4',5-PeCB) 85 % #118 (2,3,4,4',5-PeCB) 85 % #118 (2,3,4,4',5-FeCB) 82 % #114 (2,3,4,4',5-FeCB) 82 % #114 (2,3,4,4',5,5'-HxCB) 90 % #156 (2,3,3',4,4',5,5'-HxCB) 82 % #157 (2,3,3',4,4',5,5'-HxCB) 86 % #189 (2,3,3',4,4',5,5'-HxCB) 86 % #189 (2,3,3',4,4',5,5'-HxCB) 95 % #101 (1,2,3,6,7,8-HxCDD	95 %
OCDD 74 % 2,3,7,8-TeCDF 95 % 1,2,3,7,8-PeCDF 93 % 2,3,4,7,8-PeCDF 98 % 1,2,3,4,7,8-HxCDF 92 % 1,2,3,6,7,8-HxCDF 94 % 1,2,3,7,8,9-HxCDF 96 % 2,3,4,6,7,8-HxCDF 95 % 1,2,3,4,6,7,8-HxCDF 95 % 1,2,3,4,6,7,8-HxCDF 95 % 1,2,3,4,6,7,8-HpCDF 89 % 1,2,3,4,6,7,8-HpCDF 89 % 1,2,3,4,7,8,9-HpCDF 88 % OCDF 79 % #81 (3,4,4',5-TeCB) 82 % #126 (3,3',4,4',5-FeCB) 82 % #126 (3,3',4,4',5-FeCB) 94 % #123 (2',3,4,4',5-PeCB) 85 % #118 (2,3',4,4',5-PeCB) 85 % #118 (2,3',4,4',5-PeCB) 82 % #114 (2,3,4,4',5-PeCB) 82 % #114 (2,3,4,4',5-FeCB) 82 % #167 (2,3',4,4',5,5'-HxCB) 82 % #156 (2,3,3',4,4',5,5'-HxCB) 86 % #149 (2,3,3',4,4',5,5'-HxCB) 86 % #189 (2,3,3',4,4',5,5'-HxCB) 86 %	1,2,3,7,8,9-HxCDD	88 %
2,3,7,8-TeCDF 95 % 1,2,3,7,8-PeCDF 93 % 2,3,4,7,8-PeCDF 98 % 1,2,3,4,7,8-HxCDF 92 % 1,2,3,6,7,8-HxCDF 94 % 1,2,3,7,8,9-HxCDF 96 % 2,3,4,6,7,8-HxCDF 95 % 1,2,3,4,6,7,8-HxCDF 95 % 1,2,3,4,6,7,8-HxCDF 95 % 1,2,3,4,6,7,8-HxCDF 89 % 1,2,3,4,6,7,8-HpCDF 88 % OCDF 79 % #81 (3,4,4',5-TeCB) 83 % #77 (3,3',4,4'-TeCB) 82 % #126 (3,3',4,4',5-PeCB) 97 % #169 (3,3',4,4',5-PeCB) 94 % #123 (2',3,4,4',5-PeCB) 85 % #118 (2,3',4,4',5-PeCB) 85 % #118 (2,3',4,4',5-PeCB) 82 % #114 (2,3,4,4',5-PeCB) 82 % #114 (2,3,4,4',5-PeCB) 82 % #115 (2,3,3',4,4',5-HxCB) 90 % #156 (2,3,3',4,4',5-HxCB) 82 % #157 (2,3,3',4,4',5-HxCB) 86 % #189 (2,3,3',4,4',5-F+RCB) 98 % #28 (2,4,4'-TrCB) 98 % #52 (2,2',5,5'-TeCB) 95 % #10	1,2,3,4,6,7,8-HpCDD	87 %
1,2,3,7,8-PeCDF 93 % 2,3,4,7,8-PeCDF 98 % 1,2,3,4,7,8-PeCDF 92 % 1,2,3,6,7,8-HxCDF 94 % 1,2,3,7,8,9-HxCDF 96 % 2,3,4,6,7,8-HxCDF 95 % 1,2,3,4,6,7,8-HxCDF 95 % 1,2,3,4,6,7,8-HxCDF 95 % 1,2,3,4,6,7,8-HxCDF 89 % 1,2,3,4,6,7,8-HpCDF 88 % OCDF 79 % #81 (3,4,4',5-TeCB) 83 % #77 (3,3',4,4'-TeCB) 82 % #126 (3,3',4,4',5-PeCB) 97 % #169 (3,3',4,4',5-PeCB) 85 % #118 (2,3',4,4',5-PeCB) 85 % #118 (2,3',4,4',5-PeCB) 82 % #114 (2,3,4,4',5-PeCB) 82 % #115 (2,3,3',4,4',5-PeCB) 82 % #114 (2,3,4,4',5-PeCB) 82 % #114 (2,3,4,4',5-PeCB) 82 % #156 (2,3,3',4,4',5-HxCB) 82 % #157 (2,3,3',4,4',5-HxCB) 86 % #159 (2,3,3',4,4',5,5'-HpCB) 78 % #28 (2,4,4'-TrCB) 98 % #52 (2,2',5,5'-TeCB) 95 % #101 (2,2',4,5,5'-PeCB) 92 %	OCDD	74 %
2,3,4,7,8-PeCDF 98 % 1,2,3,4,7,8-HxCDF 92 % 1,2,3,6,7,8-HxCDF 94 % 1,2,3,7,8,9-HxCDF 96 % 2,3,4,6,7,8-HxCDF 95 % 1,2,3,4,6,7,8-HxCDF 95 % 1,2,3,4,6,7,8-HpCDF 89 % 1,2,3,4,6,7,8-HpCDF 88 % OCDF 79 % #81 (3,4,4',5-TeCB) 83 % #77 (3,3',4,4'-TeCB) 82 % #126 (3,3',4,4',5-PeCB) 97 % #169 (3,3',4,4',5-PeCB) 85 % #118 (2,3',4,4',5-PeCB) 85 % #118 (2,3',4,4',5-PeCB) 82 % #114 (2,3,4,4',5-PeCB) 82 % #114 (2,3,4,4',5-PeCB) 82 % #114 (2,3,4,4',5-PeCB) 82 % #115 (2,3,3',4,4',5-PeCB) 82 % #1167 (2,3',4,4',5-PeCB) 82 % #156 (2,3,3',4,4',5-HxCB) 82 % #157 (2,3,3',4,4',5-HxCB) 86 % #159 (2,3,3',4,4',5,5'-HpCB) 78 % #28 (2,4,4'-TrCB) 98 % #52 (2,2',5,5'-TeCB) 95 % #101 (2,2',4,5,5'-PeCB) 92 % #138 (2,2',3,4,4',5'-HxCB) 97 % <	2,3,7,8-TeCDF	95 %
1,2,3,4,7,8-HxCDF 92 % 1,2,3,6,7,8-HxCDF 94 % 1,2,3,7,8,9-HxCDF 96 % 2,3,4,6,7,8-HxCDF 95 % 1,2,3,4,6,7,8-HxCDF 95 % 1,2,3,4,6,7,8-HxCDF 89 % 1,2,3,4,6,7,8-HpCDF 88 % OCDF 79 % #81 (3,4,4',5-TeCB) 83 % #77 (3,3',4,4',5-PeCB) 82 % #126 (3,3',4,4',5-PeCB) 97 % #169 (3,3',4,4',5-PeCB) 85 % #118 (2,3',4,4',5-PeCB) 85 % #118 (2,3',4,4',5-PeCB) 82 % #114 (2,3,4,4',5-PeCB) 82 % #115 (2,3,3',4,4',5-PeCB) 82 % #114 (2,3,4,4',5-PeCB) 82 % #114 (2,3,4,4',5-PeCB) 82 % #115 (2,3,3',4,4',5-HxCB) 90 % #156 (2,3,3',4,4',5-HxCB) 86 % #157 (2,3,3',4,4',5-HxCB) 86 % #189 (2,3,3',4,4',5-HxCB) 86 % #189 (2,3,3',4,4',5,5'-HpCB) 78 % #28 (2,4,4'-TrCB) 98 % #52 (2,2',5,5'-TeCB) 92 % #138 (2,2',3,4,4',5'-HxCB) 97 %	1,2,3,7,8-PeCDF	93 %
1,2,3,6,7,8-HxCDF 94 % 1,2,3,7,8,9-HxCDF 96 % 2,3,4,6,7,8-HxCDF 95 % 1,2,3,4,6,7,8-HpCDF 89 % 1,2,3,4,7,8,9-HpCDF 88 % OCDF 79 % #81 (3,4,4',5-TeCB) 83 % #77 (3,3',4,4'-TeCB) 82 % #126 (3,3',4,4',5-PeCB) 97 % #169 (3,3',4,4',5-PeCB) 94 % #123 (2',3,4,4',5-PeCB) 85 % #118 (2,3',4,4',5-PeCB) 85 % #118 (2,3',4,4',5-PeCB) 82 % #114 (2,3,4,4',5-PeCB) 82 % #114 (2,3,4,4',5-PeCB) 82 % #115 (2,3,3',4,4',5-PeCB) 82 % #114 (2,3,4,4',5-PeCB) 82 % #115 (2,3,3',4,4',5-PeCB) 82 % #167 (2,3',4,4',5,5'-HxCB) 90 % #157 (2,3,3',4,4',5-HxCB) 82 % #157 (2,3,3',4,4',5,5'-HpCB) 78 % #28 (2,4,4'-TrCB) 98 % #52 (2,2',5,5'-TeCB) 95 % #101 (2,2',4,5,5'-PeCB) 92 % #138 (2,2',3,4,4',5'-HxCB) 97 %	2,3,4,7,8-PeCDF	98 %
1,2,3,7,8,9-HxCDF 96 % 2,3,4,6,7,8-HxCDF 95 % 1,2,3,4,6,7,8-HpCDF 89 % 1,2,3,4,7,8,9-HpCDF 88 % OCDF 79 % #81 (3,4,4',5-TeCB) 83 % #77 (3,3',4,4'-TeCB) 82 % #126 (3,3',4,4',5-PeCB) 97 % #169 (3,3',4,4',5,5'-HxCB) 94 % #113 (2,3,4,4',5-PeCB) 85 % #114 (2,3,4,4',5-PeCB) 85 % #105 (2,3,3',4,4',5-PeCB) 82 % #114 (2,3,4,4',5-PeCB) 82 % #114 (2,3,4,4',5-PeCB) 82 % #115 (2,3,3',4,4',5-PeCB) 82 % #114 (2,3,4,4',5-PeCB) 82 % #115 (2,3,3',4,4',5,5'-HxCB) 90 % #156 (2,3,3',4,4',5,5'-HxCB) 82 % #157 (2,3,3',4,4',5,5'-HxCB) 86 % #189 (2,3,3',4,4',5,5'-HpCB) 78 % #28 (2,4,4'-TrCB) 98 % #52 (2,2',5,5'-TeCB) 92 % #138 (2,2',3,4,4',5'-HxCB) 97 %	1,2,3,4,7,8-HxCDF	92 %
2,3,4,6,7,8-HxCDF 95 % 1,2,3,4,6,7,8-HpCDF 89 % 1,2,3,4,7,8,9-HpCDF 88 % OCDF 79 % #81 (3,4,4',5-TeCB) 83 % #77 (3,3',4,4'-TeCB) 82 % #126 (3,3',4,4',5-PeCB) 97 % #169 (3,3',4,4',5,5'-HxCB) 94 % #123 (2',3,4,4',5-PeCB) 85 % #118 (2,3',4,4',5-PeCB) 85 % #118 (2,3,3',4,4',5-PeCB) 85 % #114 (2,3,4,4',5-PeCB) 82 % #156 (2,3,3',4,4',5-PeCB) 82 % #156 (2,3,3',4,4',5,5'-HxCB) 90 % #156 (2,3,3',4,4',5,5'-HxCB) 86 % #189 (2,3,3',4,4',5,5'-HxCB) 86 % #189 (2,3,3',4,4',5,5'-HxCB) 98 % #52 (2,2',5,5'-TeCB) 95 % #101 (2,2',4,5,5'-PeCB) 92 % #138 (2,2',3,4,4',5'-HxCB) 97 %	1,2,3,6,7,8-HxCDF	94 %
1,2,3,4,6,7,8-HpCDF 89 % 1,2,3,4,7,8,9-HpCDF 88 % OCDF 79 % #81 (3,4,4',5-TeCB) 83 % #77 (3,3',4,4'-TeCB) 82 % #126 (3,3',4,4',5-PeCB) 97 % #169 (3,3',4,4',5,5'-HxCB) 94 % #123 (2',3,4,4',5-PeCB) 85 % #118 (2,3',4,4',5-PeCB) 85 % #105 (2,3,3',4,4',5-PeCB) 85 % #114 (2,3,4,4',5-PeCB) 82 % #156 (2,3,3',4,4',5-PeCB) 82 % #156 (2,3,3',4,4',5-FeCB) 82 % #157 (2,3,3',4,4',5-HxCB) 86 % #189 (2,3,3',4,4',5-HxCB) 86 % #189 (2,3,3',4,4',5,5'-HpCB) 78 % #28 (2,4,4'-TrCB) 98 % #52 (2,2',5,5'-TeCB) 92 % #138 (2,2',3,4,4',5'-HxCB) 97 %	1,2,3,7,8,9-HxCDF	96 %
1,2,3,4,7,8,9-HpCDF 88 % OCDF 79 % #81 (3,4,4',5-TeCB) 83 % #77 (3,3',4,4'-TeCB) 82 % #126 (3,3',4,4',5-PeCB) 97 % #169 (3,3',4,4',5,5'-HxCB) 94 % #123 (2',3,4,4',5-PeCB) 85 % #118 (2,3',4,4',5-PeCB) 85 % #118 (2,3,3',4,4',5-PeCB) 85 % #105 (2,3,3',4,4',5-PeCB) 82 % #114 (2,3,4,4',5-PeCB) 82 % #156 (2,3,3',4,4',5,5'-HxCB) 90 % #156 (2,3,3',4,4',5,5'-HxCB) 86 % #189 (2,3,3',4,4',5,5'-HxCB) 86 % #189 (2,3,3',4,4',5,5'-HpCB) 78 % #28 (2,4,4'-TrCB) 98 % #52 (2,2',5,5'-TeCB) 92 % #138 (2,2',3,4,4',5'-HxCB) 97 %	2,3,4,6,7,8-HxCDF	95 %
OCDF 79 % #81 (3,4,4',5-TeCB) 83 % #77 (3,3',4,4'-TeCB) 82 % #126 (3,3',4,4',5-PeCB) 97 % #169 (3,3',4,4',5-PeCB) 94 % #123 (2',3,4,4',5-PeCB) 85 % #118 (2,3',4,4',5-PeCB) 85 % #118 (2,3,4,4',5-PeCB) 85 % #105 (2,3,3',4,4',5-PeCB) 82 % #114 (2,3,4,4',5-PeCB) 82 % #156 (2,3,3',4,4',5-PeCB) 82 % #156 (2,3,3',4,4',5-PeCB) 82 % #157 (2,3,3',4,4',5-HxCB) 90 % #157 (2,3,3',4,4',5-HxCB) 86 % #189 (2,3,3',4,4',5,5'-HpCB) 78 % #28 (2,4,4'-TrCB) 98 % #52 (2,2',5,5'-TeCB) 95 % #101 (2,2',4,5,5'-PeCB) 92 % #138 (2,2',3,4,4',5'-HxCB) 97 %	1,2,3,4,6,7,8-HpCDF	89 %
#81 (3,4,4',5-TeCB) 83 % #77 (3,3',4,4'-TeCB) 82 % #126 (3,3',4,4',5-PeCB) 97 % #169 (3,3',4,4',5-PeCB) 94 % #123 (2',3,4,4',5-PeCB) 85 % #118 (2,3',4,4',5-PeCB) 85 % #105 (2,3,3',4,4'-5-PeCB) 85 % #105 (2,3,3',4,4'-5-PeCB) 82 % #114 (2,3,4,4',5-PeCB) 82 % #167 (2,3',4,4',5,5'-HxCB) 90 % #156 (2,3,3',4,4',5,5'-HxCB) 82 % #157 (2,3,3',4,4',5'-HxCB) 86 % #189 (2,3,3',4,4',5,5'-HpCB) 78 % #28 (2,4,4'-TrCB) 98 % #52 (2,2',5,5'-TeCB) 95 % #101 (2,2',4,5,5'-PeCB) 92 % #138 (2,2',3,4,4',5'-HxCB) 97 %	1,2,3,4,7,8,9-HpCDF	88 %
#77 (3,3',4,4'-TeCB) 82 % #126 (3,3',4,4',5-PeCB) 97 % #169 (3,3',4,4',5,5'-HxCB) 94 % #123 (2',3,4,4',5-PeCB) 85 % #118 (2,3',4,4',5-PeCB) 85 % #105 (2,3,3',4,4'-PeCB) 77 % #114 (2,3,4,4',5-PeCB) 82 % #167 (2,3',4,4',5,5'-HxCB) 90 % #156 (2,3,3',4,4',5,5'-HxCB) 90 % #157 (2,3,3',4,4',5'-HxCB) 86 % #189 (2,3,3',4,4',5,5'-HpCB) 78 % #28 (2,4,4'-TrCB) 98 % #52 (2,2',5,5'-TeCB) 92 % #138 (2,2',3,4,4',5'-HxCB) 97 %	OCDF	79 %
#126 (3,3',4,4',5-PeCB) 97 % #169 (3,3',4,4',5,5'-HxCB) 94 % #123 (2',3,4,4',5-PeCB) 85 % #118 (2,3',4,4',5-PeCB) 85 % #105 (2,3,3',4,4'-PeCB) 77 % #114 (2,3,4,4',5-PeCB) 82 % #167 (2,3',4,4',5,5'-HxCB) 90 % #156 (2,3,3',4,4',5,5'-HxCB) 82 % #157 (2,3,3',4,4',5'-HxCB) 86 % #189 (2,3,3',4,4',5,5'-HpCB) 78 % #28 (2,4,4'-TrCB) 98 % #52 (2,2',5,5'-TeCB) 92 % #138 (2,2',3,4,4',5'-HxCB) 97 %	#81 (3,4,4',5-TeCB)	83 %
#169 (3,3',4,4',5,5'-HxCB) 94 % #123 (2',3,4,4',5-PeCB) 85 % #118 (2,3',4,4',5-PeCB) 85 % #105 (2,3,3',4,4'-PeCB) 77 % #114 (2,3,4,4',5-PeCB) 82 % #167 (2,3',4,4',5,5'-HxCB) 90 % #156 (2,3,3',4,4',5,5'-HxCB) 82 % #157 (2,3,3',4,4',5'-HxCB) 86 % #189 (2,3,3',4,4',5,5'-HpCB) 78 % #28 (2,4,4'-TrCB) 98 % #101 (2,2',4,5,5'-PeCB) 92 % #138 (2,2',3,4,4',5'-HxCB) 97 %	#77 (3,3',4,4'-TeCB)	82 %
#123 (2',3,4,4',5-PeCB) 85 % #118 (2,3',4,4',5-PeCB) 85 % #105 (2,3,3',4,4'-PeCB) 77 % #114 (2,3,4,4',5-PeCB) 82 % #167 (2,3',4,4',5.5'-HxCB) 90 % #156 (2,3,3',4,4',5.5'-HxCB) 82 % #157 (2,3,3',4,4',5'-HxCB) 86 % #189 (2,3,3',4,4',5'-HxCB) 86 % #189 (2,3,3',4,4',5,5'-HpCB) 78 % #28 (2,4,4'-TrCB) 98 % #52 (2,2',5,5'-TeCB) 95 % #101 (2,2',4,5,5'-PeCB) 92 % #138 (2,2',3,4,4',5'-HxCB) 97 %	#126 (3,3',4,4',5-PeCB)	97 %
#118 (2,3',4,4',5-PeCB) 85 % #105 (2,3,3',4,4'-PeCB) 77 % #114 (2,3,4,4',5-PeCB) 82 % #167 (2,3',4,4',5,5'-HxCB) 90 % #156 (2,3,3',4,4',5-HxCB) 82 % #157 (2,3,3',4,4',5'-HxCB) 86 % #189 (2,3,3',4,4',5'-HxCB) 78 % #28 (2,4,4'-TrCB) 98 % #52 (2,2',5,5'-TeCB) 95 % #101 (2,2',4,5,5'-PeCB) 92 % #138 (2,2',3,4,4',5'-HxCB) 97 %	#169 (3,3',4,4',5,5'-HxCB)	94 %
#105 (2,3,3',4,4'-PeCB) 77 % #114 (2,3,4,4',5-PeCB) 82 % #167 (2,3',4,4',5,5'-HxCB) 90 % #156 (2,3,3',4,4',5-HxCB) 82 % #157 (2,3,3',4,4',5'-HxCB) 86 % #189 (2,3,3',4,4',5,5'-HpCB) 78 % #28 (2,4,4'-TrCB) 98 % #52 (2,2',5,5'-TeCB) 95 % #101 (2,2',4,5,5'-PeCB) 92 % #138 (2,2',3,4,4',5'-HxCB) 97 %	#123 (2',3,4,4',5-PeCB)	85 %
#114 (2,3,4,4',5-PeCB) 82 % #167 (2,3',4,4',5,5'-HxCB) 90 % #156 (2,3,3',4,4',5-HxCB) 82 % #157 (2,3,3',4,4',5'-HxCB) 86 % #189 (2,3,3',4,4',5,5'-HpCB) 78 % #28 (2,4,4'-TrCB) 98 % #52 (2,2',5,5'-TeCB) 95 % #101 (2,2',4,5,5'-PeCB) 92 % #138 (2,2',3,4,4',5'-HxCB) 97 %	#118 (2,3',4,4',5-PeCB)	85 %
#167 (2,3',4,4',5,5'-HxCB) 90 % #156 (2,3,3',4,4',5-HxCB) 82 % #157 (2,3,3',4,4',5'-HxCB) 86 % #189 (2,3,3',4,4',5,5'-HpCB) 78 % #28 (2,4,4'-TrCB) 98 % #52 (2,2',5,5'-TeCB) 95 % #101 (2,2',4,5,5'-PeCB) 92 % #138 (2,2',3,4,4',5'-HxCB) 97 %	#105 (2,3,3',4,4'-PeCB)	77 %
#156 (2,3,3',4,4',5-HxCB) 82 % #157 (2,3,3',4,4',5'-HxCB) 86 % #189 (2,3,3',4,4',5,5'-HpCB) 78 % #28 (2,4,4'-TrCB) 98 % #52 (2,2',5,5'-TeCB) 95 % #101 (2,2',4,5,5'-PeCB) 92 % #138 (2,2',3,4,4',5'-HxCB) 97 %	#114 (2,3,4,4',5-PeCB)	82 %
#157 (2,3,3',4,4',5'-HxCB) 86 % #189 (2,3,3',4,4',5,5'-HpCB) 78 % #28 (2,4,4'-TrCB) 98 % #52 (2,2',5,5'-TeCB) 95 % #101 (2,2',4,5,5'-PeCB) 92 % #138 (2,2',3,4,4',5'-HxCB) 97 %	#167 (2,3',4,4',5,5'-HxCB)	90 %
#189 (2,3,3',4,4',5,5'-HpCB) 78 % #28 (2,4,4'-TrCB) 98 % #52 (2,2',5,5'-TeCB) 95 % #101 (2,2',4,5,5'-PeCB) 92 % #138 (2,2',3,4,4',5'-HxCB) 97 %	#156 (2,3,3',4,4',5-HxCB)	82 %
#28 (2,4,4'-TrCB) 98 % #52 (2,2',5,5'-TeCB) 95 % #101 (2,2',4,5,5'-PeCB) 92 % #138 (2,2',3,4,4',5'-HxCB) 97 %	#157 (2,3,3',4,4',5'-HxCB)	86 %
#52 (2,2',5,5'-TeCB) 95 % #101 (2,2',4,5,5'-PeCB) 92 % #138 (2,2',3,4,4',5'-HxCB) 97 %	#189 (2,3,3',4,4',5,5'-HpCB)	78 %
#101 (2,2',4,5,5'-PeCB) 92 % #138 (2,2',3,4,4',5'-HxCB) 97 %	#28 (2,4,4'-TrCB)	98 %
#101 (2,2',4,5,5'-PeCB) 92 % #138 (2,2',3,4,4',5'-HxCB) 97 %	#52 (2,2',5,5'-TeCB)	95 %
		92 %
k – – – – – – – – – – – – – – – – – – –	#138 (2,2',3,4,4',5'-HxCB)	97 %
#153 (2,2',4,4',5,5'-HxCB) 96 %	#153 (2,2',4,4',5,5'-HxCB)	96 %
#180 (2,2',3,4,4',5,5'-HpCB) 84 %	#180 (2,2',3,4,4',5,5'-HpCB)	84 %

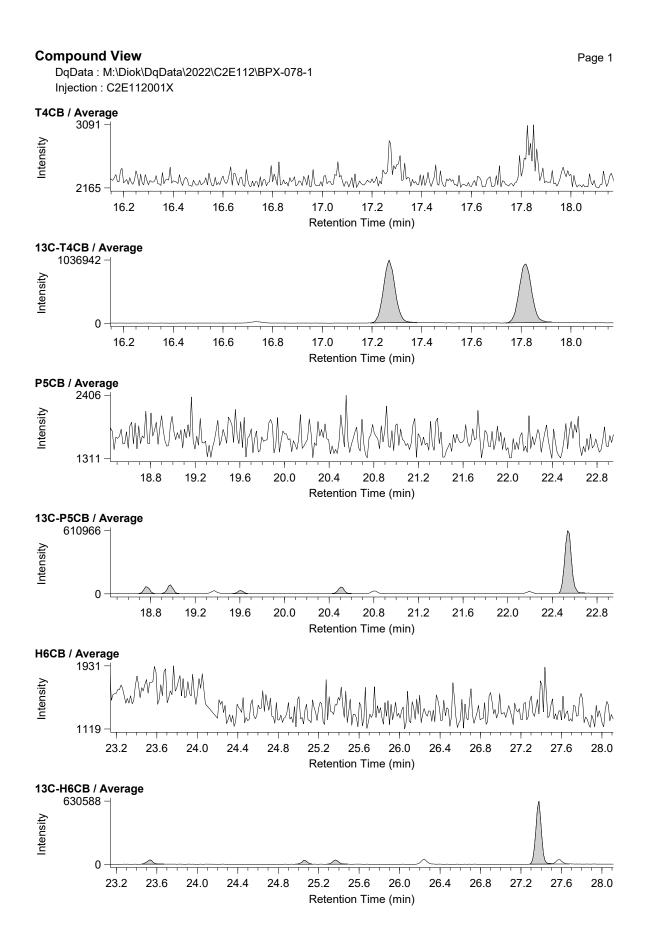
Table 3. Recoveries of labeled internal standards.

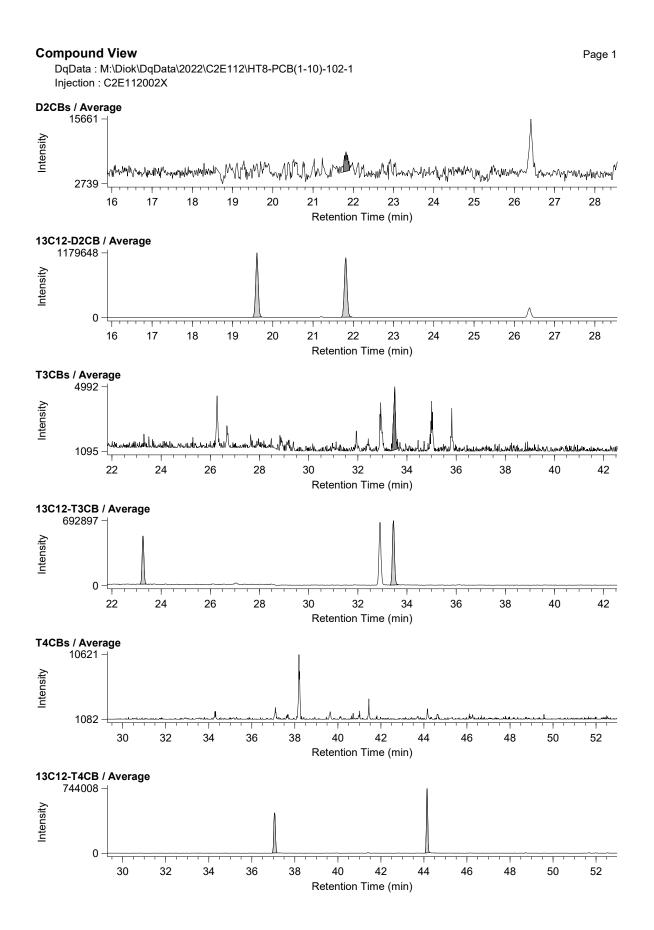


X300-073-3044-0 No.223004-7/11









X300-073-3044-0 No.223004-11/11

